

DECOGLASS & GLAZING

Composite Brochure



Safety, Security & Style. It starts with an Endurance door.

Endurance Doors are renowned for their strength and security, without compromising on style.

At 48mm thick and with cross-bonded laminations, an Endurance door delivers unrivaled strength and dimensional stability. It's the first choice in delivering the highest level of security, providing home owners with peace of mind.

Made up of 17 laminations, Endurance Doors are almost 10% thicker than most composite doors, guaranteeing the safety and security of your family and your home.

With over 50 different door designs to choose from, available in a wide selection of colours with an array of different door furniture and glazing options, your Endurance Door can be as individual as you are.





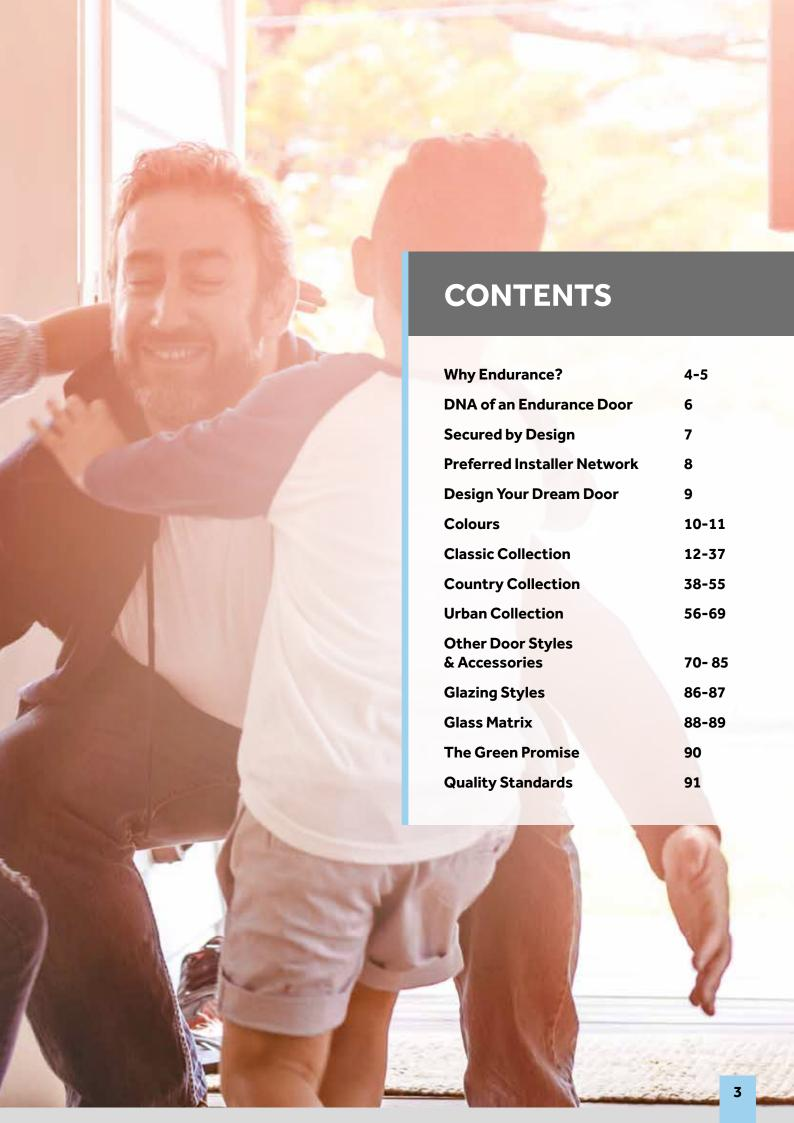
Classic Collection Pages: 12-37

Country Collection

Pages: 38-55



Urban CollectionPages: 56-69



Endurance Doors are renowned for their strength and security, without compromising on style.





Secured by Design

Secured By Design is the official UK Police flagship initiative supporting the principles of 'designing out crime'. The Endurance door range has been designed, tested and achieves the standard. For more information please see page 7.

10% thicker

Endurance residential doors are renowned for their strength and security, our 48mm thick cross-bonded veneered laminated composite door delivers unrivalled strength and dimensional stability and is a natural choice for high security, providing our home owners peace of mind.

Solid timber core

Endurance Doors are made up of 17 engineered timber laminates. Kerto is a laminated veneered lumber (LVL) and it's what makes our composite doors the most secure on the market.

£1000 security guarantee

We are so confident in the unprecedented level of security offered by the ATK 3 Star Diamond Cylinder used in Endurance Doors, that in the unfortunate event a home-owner is broken into by means of snapping the cylinder, Avocet Hardware will offer compensation of £1000. For more information please see page 84.





Detailed embossed wood grain texture door skins, traditional look with modern technology

48mm thick cross laminated LVL timber door leaf offers lateral strength and stability.

High security multi- point locking system that is tested to the Secured By Design specified PAS 24 security standard

Standard six pin euro cylinder which is anti-pick, drill, bump and has a sacrificial cut with **optional upgrade**

Door handles are salt spray tested to 480 hours **BS EN 1670**: Class 5

Optional low aluminium threshold for ease of access for wheelchairs and prams, Part M compliant with Building Regulations

DNA OF AN ENDURANCE DOOR

Did you know 73% of household burglary occurs via a door?*

Endurance doors have been subjected to a number of controlled security tests to replicate the most common forms of attempted burglary. Even using a sledgehammer it would be very difficult to puncture a hole through the inner core and gain access, allowing you ultimate peace of mind.

Not only is the Endurance door tested for its resistance to loading and impacts, but also its durability to opening, closing and unlocking cycles, which typically occurs around 50,000 times during a door's life cycle.

*Source: Crime Survey for England and Wales. Office for National Statistics



Our innovative Moisture Barrier System is manufactured into the bottom of every single Endurance door.



BBA accredited Kerto LVL timber core.

Moisture Barrier System (MBS)

Every Endurance door is manufactured with an integrated MBS to the bottom of the door leaf. The bonded cellular PVC profile is exclusively designed to stop moisture ingress, in order to prevent expansion and maintain the doors integrity. The MBS is concealed within the makeup of the door leaf during the manufacturing process, and gives homeowners extra peace of mind that an Endurance door will withstand the test of time.

The Endurance door is tested and classified for its resistance to loading and impacts as well as the doors durability to repeated opening, closing and unlocking cycles - typically 50,000 times on a single door set.

SECURED BY DESIGN

Secured By Design is the official UK Police flagship initiative supporting the principles of 'designing out crime'.

The Endurance door range has been designed, tested and achieves the standard. The Secured By Design standard upgrade includes - ATK 3 Star Diamond Cylinder and laminated glass. In order to comply with Secured By Design, the Endurance door must be tested to PAS 24 2012.

The standard involves the following tests:

- A manual attack on the locking hardware with tools including a crow bar and mole grips.
- Unlimited number of 3 minute attacks on the door cylinder using a range of tools such as craft knives and screw drivers.
- 3 minute manual attack using chisels and brick bolsters to gain entry through the door.
- Hard body impact test impacts are applied to the door leaf at hinge points and locking points using a 50kg steel impactor.



Secured by Design



The Endurance door range has been designed, tested and achieves the standard.

Hinges

The hinges are designed to meet the requirements of PAS 24:2012 as part of a compliant door system and BS 6375. Security of the pin is achieved by a concealed grub screw, which prevents unauthorised lift off on outward opening Endurance doors.

Glass

Each Endurance door is glazed with 4mm toughened safety glass double or triple glazed dependent on the glass design to BSEN1279. The sealed unit is secured into the Endurance door using a cassette glazing system that has been independently tested and approved to the PAS 23/24 standards.

PREFERRED INSTALLER NETWORK


You're in safe hands with our Preferred Installer Network

We only select the most talented installers to join our Preferred Installer Network, so you can be sure your Endurance door will be installed to the highest possible standard.

All of our preferred installers have full access to not only the most solid and secure composite doors in the UK, but to our knowledge and expertise, too.

With one of our preferred installers you can be sure of the best advice on choosing the right door for your home and the highest quality installation.

Visit **endurancedoors.co.uk** to find your nearest installer today.



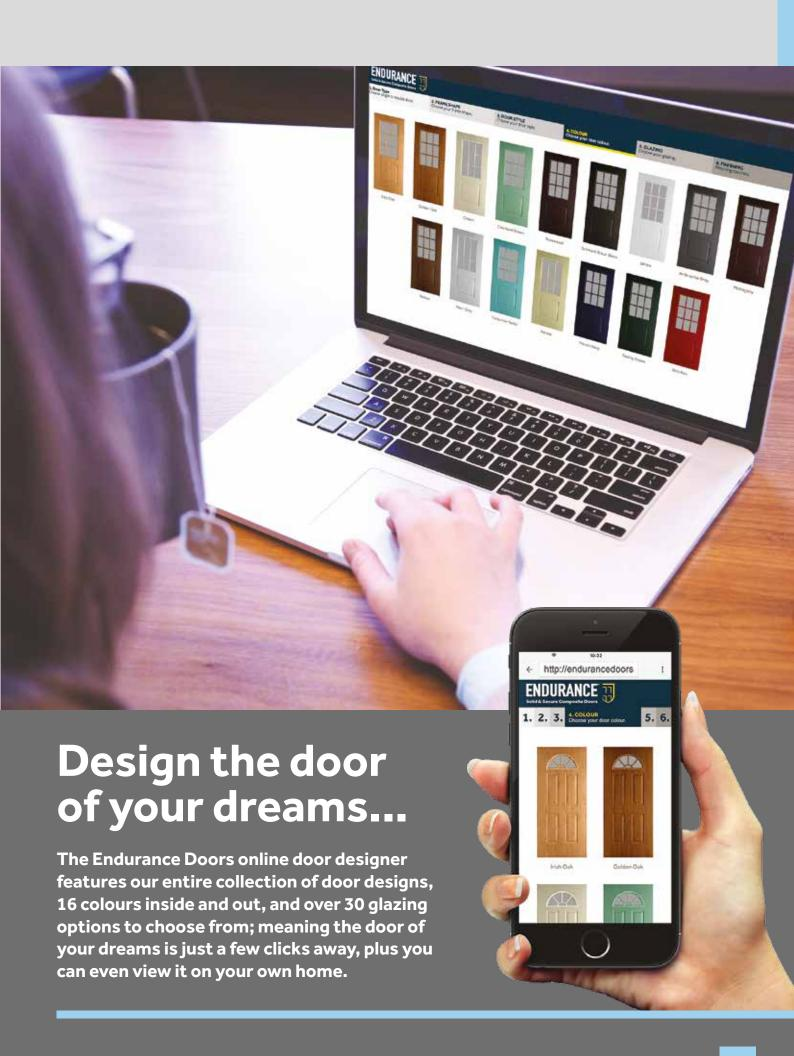




PREFERRED INSTALLER CHARTER

To ensure that our preferred installers reach our high standards they must meet the following criteria:

- Be a FENSA member (or equivalent)
- Installed a minimum of three Endurance Doors to our standards
- Have a clearly defined customer care policy that places the needs of the homeowner first
- Have clearly defined policies for monitoring service levels and handling complaints
- Attend regular Endurance Doors refresher product events to ensure knowledge is up to date



COLOUR CHOICE

Endurance doors are available in a choice of 16 different colours, with the option to choose an alternative colour for the internal leaf. Most of our customers choose a white internal finish, but with so many different colours available the choice is yours.

We're also able to offer the choice of matching door frames for most of our door colours.









Chartwell Green







White Anthracite Grey

COLOUR CHOICE









Mahogany

Walnut

Pearl Grey







Turquoise Pastel*

Pebble*

French Navy

* Not available as a frame colour. For doors of this colour we recommend a white or cream frame.

A choice of 16 door colours to suit every home!







Rich Red





BEN NEVIS

Our Ben Nevis door is of traditional Georgian style and provides complete privacy for your home. This style is ideal for homes on main roads where you want utmost privacy and security.





Turquoise Pastel







Schwarz Braun Black



Irish Oak

MCKINLEY







Chartwell Green Rich Red

Similar to the Ben Nevis style, the McKinley door features solid twin mouldings. This traditional style door looks great making a statement in bold primary colours such as Rich Red and French Navy.





Mahogany

EIGER



Pearl Grey Sarah



Anthracite Grey Edwardian Number



Rich Red Spring

"Our stylish new door has brought our traditional property up to date, and we feel safe in the knowledge that we're as secure as we can be in our home."

Mr & Mrs Davies Barnsley



Irish Oak Georgian



French Navy Virtue



SKIDDAW




Golden Oak Opal



White Aspire Azure







Walnut Harmony



Schwarz Braun Black Pacific Clear



Racing Green Riviera

ELBRUS



Rich Red Opal



Pearl Grey Aspire Jet



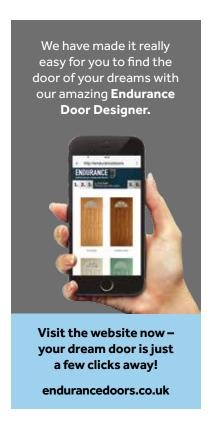
Rosewood Virtue



French Navy Harmony



Cream Riviera





MONT BLANC



Anthracite Grey Harmony

At 48mm thick and with cross-bonded laminations, an Endurance door delivers unrivaled strength and dimensional stability. It's the first choice in delivering the highest level of security, providing home owners with peace of mind.





Walnut Riviera



White Aspire Ruby



Rich Red Spring

ETNA



Golden Oak Harmony



Walnut Deco



Schwarz Braun Black Spring

Our most popular door, the Etna, boasts a classic style whilst providing safety and security for your peace of mind. With 2 large glazed panels you can let a decent amount of light into your hallway whilst maintaining your privacy with different decorative glazing options.





Racing Green Katrina



Cream Riviera

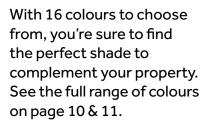
MONTE ROSA



Irish Oak Opal



Pearl Grey Aspire Azure







Anthracite Grey Graphite



Turquoise Pastel Kerner



French Navy Virtue

OLYMPUS



Walnut Elegance



Rich Red Murano Black



French Navy Opal

Our solid and secure composite entrance doors are only available to buy through our Preferred Installer Network and we've cherry-picked only the very best installers to supply and fit Endurance doors. Visit our website today to find your nearest installer.





Cream Graphite



Schwarz Braun Black Spring



PELMO



Pearl Grey Adina



Pebble Elegance



Cream Harmony

"Our new door makes our home stand out and we just love the colour. Our neighbours have already asked where we bought it from – they're thinking about getting one too!"





Turquoise Pastel Diamonte



Schwarz Braun Black Spring

SCAFELL



Anthracite Grey Spring

The Scafell is a grand looking door ideal for making a statement. This versatile door is best suited to striking colours such as Rich Red and French Navy, but also works well in the more classic Anthracite Grey and Pearl Grey.





Pearl Grey Riviera



Racing Green Kerner



Rich Red Harmony



French Navy Graphite

CHEVIOT

Add the finishing touch to your stylish, solid & secure Endurance door by choosing from our wide range of door hardware and security options. See the full range on pages 80 & 81.





Pebble Harmony



French Navy Riviera



Anthracite Grey Virtue



Golden Oak Spring

SNOWDON



French Navy Linear



Rich Red Opal



Rosewood Riviera



Chartwell Green Spring

The Snowdon is a versatile design, with the option to create a stable door or add Georgian bars to the glazing. It best suits traditional properties and looks fantastic in Rosewood, Chartwell Green & French Navy.



LINGMELL



Chartwell Green Harmony



Rich Red Ornate



Walnut Riviera



Schwarz Braun Black Spring



White Ornate



BOWMONT



Turquoise Pastel Virtue



Rosewood Harmony





Cream Riviera



French Navy Aspire Azure



Irish Oak Spring





White Adina



Anthracite Grey Deco




Schwarz Braun Black Georgian



Pearl Grey Harmony

With 30 different glazing options to complement an extensive range of door styles, you can create a unique combination guaranteed to improve the kerb appeal of your home.



WALTON

Endurance door letter plates come in a choice of 7 colours. The 12-inch metal letter plate has an anti-snap flap which opens to 180 degrees, it meets Royal Mail standards and will easily take A4 size post and the Sunday papers. A secure through fixing ensures that the letter plate can only be removed from the inside of the house, which helps prevent burglars gaining access to the cylinder internally.





Rosewood Sarah



Pearl Grey Riviera



Racing Green Aspire Jade



Cream Spring

WENTWOOD








Walnut Riviera



Rich Red Sarah

Similar to the 1930s style Walton door, the Wentwood features a single glazed panel instead of two, allowing you to flood your home with light. Retain your privacy by choosing Satin glass.






French Navy Spring

PENTLAND



Racing Green Ornate

Taking inspiration from typical 1930s style doors, the Pentland door is ideal for improving the kerb appeal of your property. Choose a bold, striking colour such as Rich Red to really turn heads and a Heritage lock to complement the traditional style.





Golden Oak Ornate



Schwarz Braun Black Ornate



Rich Red Ornate

CADER IDRIS







Anthracite Grey Spring



French Navy Sarah

Add a touch of class to your home with the Cader Idris door. A traditional style door, this looks fantastic on both contemporary and period properties. We love the addition of Spring glass to create a very traditional look.





Pearl Grey Satin





KNOTT



Cream Harmony



Irish Oak Riviera



Walnut Spring



Anthracite Grey Gavalas Clear



Racing Green Aspire Jade



White Virtue

LINGMOOR



Rosewood Harmony



Anthracite Grey Riviera



Pebble Spring



French Navy Aspire Azure



Rich Red Virtue

"My wife and I love our new Lingmoor Endurance door. It's lit up our hallway and the obscured glass design means we get to keep our privacy too."

John Sutcliffe, Bristol

MARDALE







Golden Oak



Pearl Grey





Cream



Schwarz Braun Black



BREDON

All our door styles are available in our full choice of 16 different colours. You can choose a different colour for the internal leaf if you wish but lots of our customers opt for white.

Matching frame colours are also available. For full details please see pages 10 & 11.





Anthracite Grey







Irish Oak White

CLEEVE







Schwarz Braun Black Ornate



White Satin



Cream Satin



Rich Red Bullion

Secured By Design is the official UK Police flagship initiative supporting the principles of 'designing out crime'. The Endurance door range has been designed, tested and achieves the standard.

Secured by Design



Police Preferred Specification

ELDON








Pebble Ornate



French Navy Satin

Safe & Secure Glass

Each Endurance door is glazed with 4mm toughened safety glass double or triple glazed -dependent on the glass design to BSEN1279. The sealed unit is secured into the Endurance door using a cassette glazing system that has been independently tested and approved to the PAS 23/24 standards.





Mahogany Satin



Racing Green

Did you know?

We're committed to helping the environment. As a company initiative we have reviewed our work systems and where possible minimise our waste and energy. We also employ an extensive recycling programme which covers packaging, polystyrene, cardboard, PVC-u, timber, paper, aluminium and steel. For more information please see page 90.









Walnut



Irish Oak



Create a contemporary feel whilst allowing light into your home with the Malvern door. This style looks great in all different colour ways, but we particularly love Chartwell Green, Anthracite Grey and Golden Oak.





White Virtue



Golden Oak Riviera



Schwarz Braun Black Spring



Anthracite Grey Aspire Jet

COOMBE







Chartwell Green Harmony



Rosewood Kerner

A popular choice for country homes, the Coombe door is available with a wide selection of glazing and colour options for ultimate personalisation. A Heritage lock looks fantastic with this style too.





Racing Green Aspire Jade

HOLME








Irish Oak Opal



Walnut Riviera

Ideal for country homes (or just properties that you want to give a country feel) the Holme door is available in our full choice of 16 different colours and a wide variety of glazing options.






French Navy Spring



Golden Oak Harmony

"When it came to replacing our front door we knew we wanted something very secure, but we didn't want to compromise on style. Our lovely new Kit door gives us both, and we're already planning on replacing our backdoor with another Endurance style."

Wayne Stuart, Rochdale





White Virtue



Racing Green Spring



Rosewood Riviera

STANLEY



Rich Red Elegance



Walnut Harmony



Pearl Grey Satin





Irish Oak Spring





Chartwell Green Harmony



Schwarz Braun Black Riviera



Anthracite Grey Virtue



Golden Oak Spring

Upgrade your home with the Tyree door from our hugely popular Country Collection. You're sure to find a colour to suit your property from our extensive range, which you can see on pages 10 & 11.








MAYON

Ideal for making a statement, the Mayon is the perfect installation for a traditional home updated with some modern features.





Rich Red







White



Pebble



Racing Green Eden



Pearl Grey Harmony



Anthracite Grey Satin



Rich Red Virtue

This style from our exclusive Urban Collection is ideal for making a statement on the most contemporary home. Our customers often choose the pull handles to complement the Alto door, plus with a wide variety of glazing options you'll be spoiled for choice.



FUJI

Double or Triple?

All our glass designs are either supplied as double or triple glazed units, meaning there's no need for additional backing glass.





French Navy Harmony




Irish Oak Sarah



Pearl Grey Graphite



Cream Riviera



Safety first....

Did you know 73% of burglaries occur via a door? Secure your home with an Endurance door.



Walnut Harmony

Where to Buy?

Our solid and secure composite entrance doors are only available to buy through our Preferred Installer Network. We've cherry-picked only the very best installers to supply and fit Endurance doors, so we can be sure you'll be satisfied with your installation. Visit endurancedoors.co.uk to find your nearest installer today.









Irish Oak Murano Black



Rich Red Satin







White Diamonte



French Navy Virtue

Go all out for show-stopping style with the Calva door in a bright, bold colour. A slam shut lock will offer extra security and peace of mind.





Racing Green Harmony

GIBSON

Complement your modern home with a Gibson door. Different glazing options allow this door to be customised to meet your needs, and our wide variety of colours ensure you'll find something to make a statement.





Pearl Grey Onate



Satin



French Navy Bullion



Anthracite Grey Satin

KENTMERE



Rich Red Bullion



Schwarz Braun Black Satin



Golden Oak Ornate



Cream Bullion

Our urn knockers are available with a built-in spyhole for your peace of mind, and you can choose from 7 different hardware colours allowing you to perfectly match your handle, letter plate and knocker.

See the full range of hardware on pages 80 & 81.



ABBOTT

Secure as standard

Our multi-point locking system offers an unprecedented level of security, and a finger pull escutcheon looks great with the most contemporary looking doors.





Turquoise Pastel Harmony



Racing Green Satin



Anthracite Grey Bullion



Pearl Grey Virtue



HALLIN



Irish Oak Riviera



Chartwell Green Satin



Walnut Harmony



White Virtue



Cream Murano Black



Schwarz Braun Black Aspire Jet

STARLING



Pebble Satin



French Navy Ornate



Turquoise Pastel Ornate



Rich Red Bullion

The Starling door is ideal for both contemporary and traditional looking homes, and choosing a bold, bright colour such as Rich Red will improve your kerb appeal and turn heads.







SIDE PANELS

Certain homes will require a side panel due to the width of the entrance. The initial survey will confirm the options available; from a toughened Low E glass double glazed unit or a laminated double reinforced infill panel to match the look of your door.

Dependant on the light and aspect wanted, the Endurance door range has something to suit all tastes and requirements.





Abbott Virtue



Walton Spring



Scafell Graphite



Brecon



Etna Virtue



Kit Aspire Azure



McKinley

STABLE DOORS



Brecon Golden Oak



Snowdon Irish Oak



Olympus Walnut



Monte Rosa White



Etna White



Brecon French Navy



Pelmo Racing Green

If you are looking for a door to suit a traditional property then a classic stable door is an excellent choice. Stable doors can be used as a front door or back door and are available in an extensive range of styles and colours, please ask your installer for details.

Endurance stable doors come with two completely separate high security locks with a high strength centre gear box, a handle operated top lock and a key/ thumb turn operated bottom lock fitted with a roller latch for convenient ease of use. The locks come keyed alike.

- The Endurance stable door range is available for opening in doors only.
- The key operated bottom lock escutcheon is available in a variety of finishes.
- The centre meeting rail seal carrier is available in anodised polished gold and silver finishes.
- The centre locking shoot bolt is available in gold and chrome finishes.



Snowdon Georgian Schwarz Braun Black



DOUBLE DOORS

Double doors offer a charming addition to your home or conservatory, and the extensive opening allows unrestricted access to your home. This is a practical way to gain access to your garden or patio.

Our double doors are available in an extensive range of styles and finishes, and to offer versatility an offset double door is also available.

The double door 3 deadbolt master lock interlocks with the slave, locking the top and bottom shoot bolts in place. There is a single operating handle on the master.

Double Door Dimensions

Minimum and maximum widths for double doors

Double Doors:

1628mm min. 1998mm max.

Off Set Double Doors:

1243mm min. 1542mm max.

- The double door range is available for opening in doors only.
- The centre mullion is colour matched to the door leaf.
- Off set double doors are available in a number of door styles, please ask your installer for details.









Mardale





Coombe Riviera



Brecon



May Satin

Eldon Ornate


FIRE DOORS

The Endurance fire door range is recommended for integral garage access into your home. Householders overlook the security of the integral garage fire door access, and most common integral fire doors have basic single locking points which are vulnerable to forced entry.

Endurance doors are tested to BS EN 1634-1:2008, the European normative standard for fire resistance. We can also offer Endurance doors with side or top light vision panels to BS 476 Part22:1987 a British standard for fire resistance. The Building Regulations for England & Wales recognise both.

Is your internal garage door secure? Check it now.

Endurance doors can be supplied as an FD30 fire door option, combined with the AV2 automatic locking system to give you peace of mind for security, as well as fire door protection.





Bowmont French Navy



Elbrus Golden Oak



Etna White



Mayon Schwarz Braun Black



Nab Rich Red



Snowdon Pearl Grey

HARDWARE

To enhance the look and add the finishing touches to your Endurance door, there is a wide choice of door hardware and security options to choose from.

Colours Options: Gold, Graphite, Bronze, White, Antique Black, Black, Chrome

"The service we recieved was brilliant, not to mention the amount of customisable features!"

Jennifer Taylor, Cardiff




Letter Plates

Endurance door letter plates come in a choice of 7 colours. The 12-inch metal letter plate has an anti-snap flap which opens to 180 degrees, it meets Royal Mail standards and will easily take A4 size post and the Sunday papers. A secure through fixing ensures that the letter plate can only be removed from the inside of the house, which helps prevent burglars gaining access to the cylinder internally.








Lever Handles



Lever Pad Handles



Slim Urn & Urn Knockers

We offer a choice choices of elegant door knockers in 7 colour options to perfectly match your letter plate and door handle. The standard urn knocker is also available with a built in spyhole.



Door Security Guards

The Endurance door security guard offers added security by preventing the door to be fully opened when greeting a stranger to your home. The security door guard is available in a chrome or brass finish.





Spyhole Viewer

With a viewing range of 160 degrees you can be sure of who is on your doorstep. The security spyhole door viewer can be fitted separately or combined with an urn knocker.



Numerals

Available in a choice of 5 colours to match your door handle and letter plate, including Bright Chrome, Gold, Graphite, Satin Chrome, Black.



Pull Knobs

















KEYLESS LOCK OPTIONS

Yale Keyless Entry

Endurance doors can be supplied with a Yale Keyfree locking system with the added feature of a multi – PIN console.

Allowing you to securely lock and unlock your home either by using a remote control fob or by entering your own personal code into a built-in keypad on your door handle.

To allow friends, family or even tradesmen into your home, but without handing out your front door PIN; the multi-PIN console allows you to set a temporary entrance code just for them. After which you have the control of removing the temporary codes and access!



No more fumbling around for keys!

AV2 Remote Entry

Car door remote control locking devices have been around for 25 years, and the thought of having to use a key would seem rather retro nowadays.

Endurance doors can also be fitted with a keyless remote controlled automatic high security multipoint lock. The remote locking system operates as a slam secure lock as soon as the door is closed, reducing the risk of follow on attacks or tailgating.

When leaving your home the lock automatically engages the locking hooks, rendering the property secure from the outside.

To regain entry the remote key fob must be pointed at the door which allows the handle to be pushed down; this disengages the hooks and centre latch to open the door.



HERITAGE LOCK

The Heritage lock combines the traditional appearance of a Georgian or Edwardian façade, with the latest in high security multi-point locking.

The euro profile locking cylinder of a Heritage lock is a similar height to the traditional round cylinder pull on more traditional doors.

The lock is operated automatically as soon as the door is closed, providing the utmost security. From the inside, your Endurance door can be opened by an internal thumb turn, whilst from the outside a key is required to gain entry.

As with all our Endurance door lock options, you can be assured of the latest in high security technology.

The escutcheon and finger pulls are available in chrome, gold, black and silver colour options, and the Heritage security locking system is available throughout the entire Endurance door range.





Benefit from a traditional look with modern 3 point high security locking feature!



Cader Idris Schwarz Braun Black



Pentland Rich Red

ATK 3 STAR DIAMOND CYLINDER

Upgrade your Endurance door to the highest rated security cylinder. Full of security features, the ATK 3 Star Diamond Cylinder is the UK's highest accredited lock range.

The clever locking system of the ATK 3 Star Diamond Cylinder knows when it has been attacked and fires into action to create a robust barrier to entry. The security clutch system and robust locking pin is hidden deep within a solid Molybdenum cam which is 20% stronger than steel, for ultimate resistance to a lock snapping attack.

Available in polished chrome and matt brass finishes (thumbturn only), the ATK 3 Star Diamond Cylinder can complement the appearance of any Endurance Door.









EXCLUSIVE £1000 SECURITY GUARANTEE NOW AVAILABLE

The ATK 3 Star Diamond Cylinder is part of the UK's highest accredited lock range.

Endurance Doors are pleased to announce that we are so confident in the unprecedented level of security offered by the ATK 3 Star Diamond Cylinder that in the unfortunate event a home-owner is broken into by means of snapping the cylinder, Avocet Hardware will offer compensation of £1000.

Terms & Conditions apply. See website for full details.





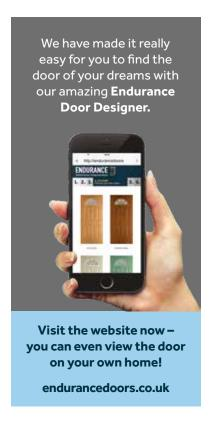




GLAZING STYLES



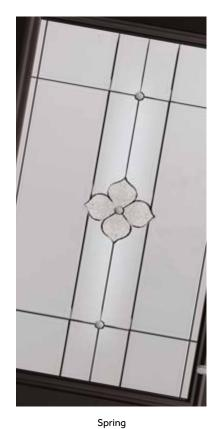




Riviera







Virtue Aspire Jet

GLASS MATRIX

	Abbott	Alto	Ben Nevis	Bowmont	Brecon	Bredon	Cader Idris	Calva	Cheviot	Cleeve	Coombe	Eiger	Elbrus	Eldon	Etna	Fuji	Gibson	Hallin	Holme	Kentmere	Ķit
Adina		x									Х				Х						
Aspire Azure	Х	Х		Х				Х	Х		Х	Х	Х		Х			Х	Х		Х
Aspire Jade	Х	Х		Х				Х	Х		Х	Х	Х		Х			Х	Х		Х
Aspire Jet	х	Х		Х				Х	Х		Х	Х	Х		Х			Х	Х		Х
Aspire Ruby	х	Х		Х				Х	Х		Х	Х	Х		Х			Х	Х		Х
Atlantic		XX									XX				XX						
Brilliance		Х							Х		Х	Х			Х						
Bullion	х							Х		х				х			Х	Х	Х	Х	
Deco		Х									Х				Х						
Diamonds		Х									Х				Х						
Diamonte	Х	Х		Х				Х	Х		Х	Х	Х		Х			Х	Х		Х
Eden		Х									Х				Х						
Edwardian												Х									
Edwardian No.												Х									
Elegance	Х	Х		Х				Х	Х		Х	Х	Х		Х			Х	Х		Х
Fransola		Х									Х				Х						
Gavalas	xx							XX				XX	XX					XX	XX		XX
Georgian Cassette												Х									
Gracia		XX									XX				XX						
Graphite	x	Х		Х				Х	Х		Х	Х	Х		Х	Х		Х	Х		Х
Harmony	x	Х		Х				Х	Х		Х	Х	Х		Х	Х		Х	Х		Х
Katrina		Х									Х				Х						
Kerner		Х									Х				Х	Х					
Linear		Х									Х				Χ						
Murano	xxx	XXX		XXX				XXX	XXX		XXX	XXX	XXX		XXX			XXX	XXX		XXX
Olympias		XX									XX				XX						
Opal	х	Х		Х				Х	Х		Х	Х	Х		Х			Х	Х		Х
Ornate/Clear	X	Х		X			Х	Х	Х	Х	Х	Х	Х	Х	Х	Х	Х	X	Х	Х	Х
Pacific												Х									
Riviera	X	Х		X				Х	Х		Х	Х	X		Χ	Χ		X	Х		Х
Sarah	Х	Х		Х			х	х	Х		х	Х	Х		Х	Х		Х	Х		Х
Satin	Х	Х		Х			х	Х	Х	х	Х	Х	Х	х	Х	Х	х	Х	Х	х	Х
Sceptre												Х									
Spring	Х	Х		Х			х	Х	Х		Х	Х	Х		Х	Х		Х	Х		Х
Sunburst												Х									
Virtue	Х	Х		х				х	Х		х	х	Х		х			х	Х		Х

X - Available Options

XX - Clear, Blue or Green bevel option

XXX - Black, Green or Blue tile option

Knott	Lingmell	Lingmoor	Malvern	Mayon	McKinley	Mont Blanc	Monte Rosa	Nab	Olympus	Pelmo	Pentland	Scafell	Skiddaw	Snowdon	Stanley	Starling	Tate	Tyree	Walton	Wentwood	
		x					х		Х	х				х			х				Adina
Х		Х	Х			Х	Х	Х					Х		Х			Х	Х		Aspire Azure
х		Х	Х			Х	Х	Х					Х		Х			Х	Х		Aspire Jade
х		Х	Х			Х	Х	Х					Х		Х			Х	Х		Aspire Jet
Х		X	Х			Х	Х	X					Х		Х			Х	Х		Aspire Ruby
		XX					XX														Atlantic
		X					Х		Х	Х				Х			Х				Brilliance
Х						Х		Х							Х	Х					Bullion
		X					Х							Х			Х				Deco
		Х					Х														Diamonds
Х		Χ	Х			Х	Х	Х	Х	Х			Х	Х	Х		Х	Х	Х		Diamonte
		Х					Х		Х	Х				Х			Х				Eden
			Х										Х					Х	Х		Edwardian
													Х								Edwardian No.
Х		Х	Х			Х	Х	Х	Х	Х			Х	Х	X		Х	Х	Х		Elegance
		Х					Х														Fransola
XX			XX			XX		XX					XX		XX			XX	XX		Gavalas
									Х	X				Х			Х				Georgian Cassette
		XX					XX							XX			XX				Gracia
X		X	X			Х	Х	X	Х	X		Х	Х	Х	X		Х	Х	X	Х	Graphite
Х	Х	Х	Х			Х	Х	Х	Х	Х		Х	Х	X	Х		Х	Х	Х	Х	Harmony
		X					X														Katrina
		Х					Х					Х									Kerner
		Х					Х							Х			Х				Linear
XXX		XXX	XXX			XXX	XXX	XXX	XXX	XXX			XXX	XXX	XXX		XXX	XXX	XXX		Murano
		XX					XX														Olympias
Х		Х	X			Х	Х	Х	X	Х			Х	Х	X		Х	Х	Х		Opal
X	Х	Х	X			Х	X	Х	X	X	X	Х	Х	Х	X	X	X	X	X	X	Ornate/Clear
			Х										Х					Х	Х		Pacific
X	Х	X	X			X	X	X				X		X	X		X	X	X	X	Riviera
X		X	X			X	X	X	X	X		X	X	X	X		X	X	X	X	Sarah
X	Х	X	X			Х	X	X	Х	X		X	X	X	X	Х	X	X	X	Х	Satin
			X										X					X	X		Sceptre
X	X	Х	Х			Х	Х	Х	X	Х		Х	Х	Х	X		Х	X	X	Х	Spring
,,		.,				.,							.,								Sunburst
Х		Х	Х			Х	Х	Х					Х	Х	Х		Х	Х	Х		Virtue

THE GREEN PROMISE

Environmental concerns and energy efficiency is core to the company ethos. We appreciate the need to act responsibly, but at the same time offer our customers new advances that 'thinking green' has to offer.

Our accreditations:









- **1.** We've reviewed our work systems and wherever possible minimised our waste and energy.
- **2.** We manage an extensive recycling programme which covers packaging, polystyrene, cardboard, PVC-u, timber, paper, aluminium and steel.
- **3.** All of the timbers used in our doors are harvested from forests which are managed to meet the social, economic and ecological needs of present and future generations.
 - 4. The laminated veneer core is fully environmentally accredited which includes PEFC and full BM Trada 'Chain of Custody'. Chain of Custody certification outlines the requirements for tracking certified materials from the forest to the final product to ensure that the wood contained in the product originates from certified forest.
- 5. Renewable and recyclable, Kerto is a highly eco-effective door core material, throughout its life cycle. The timber is sustainably managed PEFC/FSC certified from Finnish forests. PEFC and FSC certification ensures that the entire forest supply chain promotes good practice in the forest and ensures that timber products are produced with respect for the highest ecological, social and ethical standards. This includes protection of indigenous people's rights to the methods of felling trees.
- 6. Our transport department have reviewed their schedules to ensure that deliveries are made in the most fuel conscious manner possible, whilst preserving our assurances on delivery times.
- **7.** The vehicles we chose to use have a heritage of fuel economy; low-rolling-resistance tyres, start/ stop, cruise control and energy recuperation. Working together, they create instant fuel savings and lower emissions.

- **8.** In the manufacture of Endurance doors we aim to source thermoplastic components and materials that contain lead-free stabilisers which are better for the environment.
- **9.** The 5 chamber door outer frame PVCu profile has been specifically designed for thermal efficiency and is calcium organic using lead free stabilisers.
- **10.** Endurance door frame reinforcement is thermally efficient and is 100% recycled.
- **11.** Each Endurance door is entirely manufactured in the UK to minimise our carbon foot print.

QUALITY STANDARDS



Our standards

Endurance Doors are tested to:

BS 6375-1:2009

Classification for weather tightness

BS 6375-2:2009

Classification for operation and strength characteristics

BS EN ISO 10077-1:2006

Classification for thermal performance of doors

PAS24:2012

Classification for enhanced security for key/key operation

PAS24:2012

Classification for enhanced security for key/thumb turn operation

Endurance Fire Doors

BS EN 1634-1:2008

Classification for 30 minute fire integrity

BS 476: PART 22:1987

Assessed for 30 minute fire integrity/fire door coupled to side light or top light

BS 6375-1:2009

Classification for weather tightness











DECOGLASS & GLAZING

T: 01443 409 044

UNIT 33, ALBION INDUSTRIAL ESTATE,
CILEYNYDD PONTYPRIDD RHONDDA CYNON TAFF CF37 4NX